CUSTOM-BRANDED CIRCLE DOCK



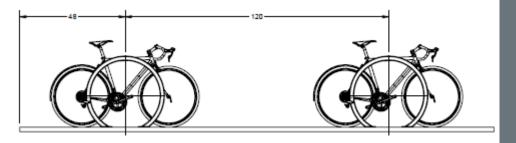
Combining an aesthetic arc with the security of 2-inch square tubing, the Circle dock will help deter the bike thief with a pipe-cutter while looking good at the same time. Also meets APBP standards for bike parking. Beauty and Braun in a bike rack.

Product Specifications

- 2"x2"x3/16" structural square tube square tubing resists efforts from thieves using pipe cutters
- Accommodates two bikes
- Offers 2 points of contact for bike stability
- Meets APBP bike parking guidelines

CUSTOM-BRANDED Circle Dock

Recommended Setbacks











Temporary: 29163 (install kit: 25683) Temporary Secure: 29164 (install kit: 26268) Permanent: 6265





Anchors must be purchased separately









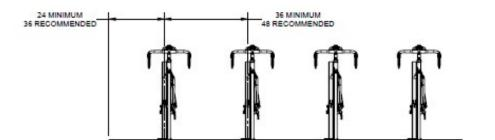






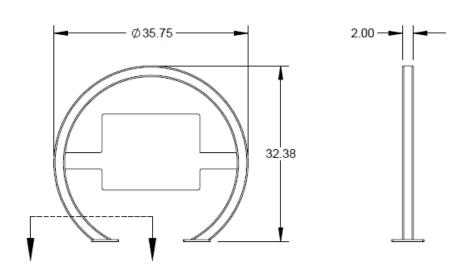












Dimensions						
Model #	# Bikes	Type of Mount	Weight	Length	Height	Width
28373	2	Flange	53 lbs.	35.75"	32.375"	6"

Downloadable product resources available online:









Our Saris Infrastructure representatives can assist with custom layout and spacing to meet your room dimensions and desired bike capacity.