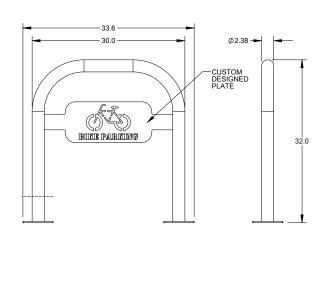


BRANDED BIKE DOCK

Sky's the limit on how to use bike parking to communicate and reinforce your brand. Custom designed plate added to standard bike dock makes a big statement in a cost effective manner.



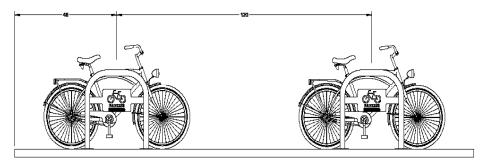


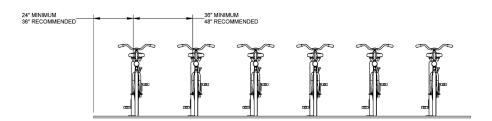


| Specifications | | | | | | | |
|--|---------|-------------------|---------|--------|-------|--------|----------------------|
| Model # | # Bikes | Type of Mount | Weight | Length | Width | Height | Footprint with Bikes |
| 2 3/8" schedule 40 steel pipe, 9 gauge | | | | | | | |
| 2114 | 2 | Below Grade Mount | 40 lbs. | 30" | 2.4" | 32" | 48" x 72" |
| 2115 | 2 | Flange Mount | 39 lbs. | 34" | 6" | 32" | 48" x 72" |
| 2" X 2" X 3/16" square tubing, 7 gauge | | | | | | | |
| 2214 | 2 | Below Grade Mount | 47 lbs. | 30" | 2.4" | 32" | 48" x 72" |
| 2215 | 2 | Flange Mount | 43 lbs. | 34" | 6" | 32" | 48" x 72" |

Branded Bike Dock

Recommended Spacing





Product Details

- Available in 2.38" round and 2" square tube
- Offers 2 points of contact for bike stability

Manufactured by Bike Fixation



2 bikes per rack



2.38" round tube 2" square tube



Powder Coat

Flange Mount recommended

Temporary Mount: #6263 Permanent Mount: #6260



48" recommended between perpendicular racks 120" recommended between racks (center to center)



Meets APBP standards

Anchors must be purchased separately





Standard Colors







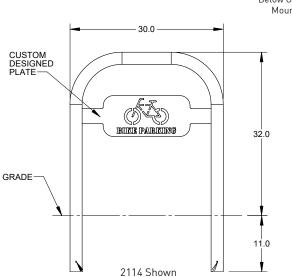




Product Dimensions

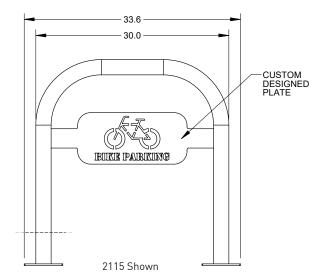


Below Grade Mount





Flange Mount



Downloadable product resources available online:









Bike Fixation by Saris 800.783.7257